Technical Data for M/MB-Series Mass Flow Meters

50 SLPM full scale through **10,000 SLPM** full scale

Meters for flow rates over 6000 SLPM are compatible with hydrogen only. Standard specifications. Consult Alicat for available options.



+1 (888) 290-6060 ****alicat.com/m **(**

SENSOR PERFORMANCE						
Mass flow accuracy ¹	Standard accuracy: ± 0.8% of reading and ± 0.2% of full scale High-accuracy option (≤ 500 slpm models): ± 0.4% of reading and ± 0.2% of full scale					
Flow repeatability (2σ)	$\pm0.2\%$ of reading and $\pm0.02\%$ of full scale					
Pressure accuracy ¹	Above 1 atm: ± 0.5% of reading Below 1 atm: ± 0.07 PSIA					
Flow measurement range	0.01 – 100% of full scale (10,000:1 turndown ratio)					
Operating pressure range	11.5 – 160 psia					
Pressure sensitivity						
Temperature sensitivity	Mass flow zero shift and span shift: ± 0.02% of full scale per °C from 25°C					
Temperature accuracy	±0.75°C					
Operating temperature range	−10 − 60°C (ambient and gas)					
Totalizer volume uncertainty	± 0.1% of reading in additional uncertainty					
Sensor response time	<1 ms					
Typical indication response time	< 10 ms, flow rate dependent					
Typical warm-up time	<1s					

¹ Stated accuracy is after tare (for mass flow), under equilibrium conditions, includes repeatability and linearity.

MECHANICAL						
Wetted materials	302, 303, 304, and 316L stainless steel; FKM, alumina ceramic, glass, gold, heat-cured epoxy, heat-cured silicone rubber, polyamide, silicon					
Maximum pressure	Damage possible above 200 PSIA common mode pressure. Damage possible by rapid pressure change above 75 PSI differential.					
Relative humidity range	0 – 95%, non-condensing					
Ingress protection	IP40 (consult Alicat for weatherproofing options)					
Mounting holes	50 – 100 SLPM: 4× 8-32 UNC threaded ↓ 0.375″ [9.53 mm] 250 – 1000 SLPM: 4× 8-32 UNC threaded ↓ 0.328″ [8.33 mm] 2000 – 3000 SLPM: 4× 8-32 UNC threaded ↓ 0.330″ [8.38 mm] 5000 – 10,000 SLPM: 4× 8-32 UNC threaded ↓ 0.300″ [7.62 mm]					

POWER AND COMMUNICATION						
Digital output options ²	RS-232 Serial and Modbus RTU (default), RS-485 Serial and Modbus RTU, Modbus TCP/IP, DeviceNet, EtherCAT, EtherNet/IP, PROFINET, PROFIBUS					
Digital data update rate ³	40 Hz at 19200 baud					
Analog output options	4 – 20 mA, 0 – 5 Vdc, 1 – 5 Vdc, 0 – 10 Vdc					
Analog data update rate	1 kHz					
Analog signal accuracy	± 0.1% of full scale additional uncertainty					
Interactive display	Monochrome LCD or color TFT display with integrated touchpad; simultaneously displays mass flow, volumetric flow, temperature, and pressure					
Display update rate	10 Hz					
Electrical connection options ²	6-pin locking, 8-pin mini-DIN, 8-pin M12, 9-pin DB-9, 15-pin DB-15 (contact Alicat for custom pinouts)					
Power requirements ^{2,3}	0 – 5 Vdc output: 9 – 24 Vdc, 40 mA 0 – 10 Vdc output: 12 – 28 Vdc, 40 mA 4 – 20 mA output: 12 – 28 Vdc, 80 mA					

 $^{{\}bf 2}$ See Portable Devices table for MB-Series specifications and options.

³ Consult the individual operating bulletins for specific industrial protocol power requirements and data transmission specifications.

Technical Data for M/MB-Series Mass Flow Meters

50 SLPM full scale through **10,000 SLPM** full scale

Meters for flow rates over 6000 SLPM are compatible with hydrogen only. Standard specifications. Consult Alicat for available options.



+1 (888) 290-6060 **(** alicat.com/m ⊕

FEATURES					
STP reference conditions	25°C and 1 atm (default), user-configurable				
NTP reference conditions	0°C and 1 atm (default), user-configurable				
Gas Select™ ⁴	98 user-selectable gases stored internally. Each gas optimized to match NIST's REFPROP 10 gas property calculations across the operating temperature and pressure ranges for highest accuracy.				
COMPOSER™ ⁴	20 user-definable gas mixes. Each mix may have up to 5 gases with 0.01% composition resolution.				


4 Devices with a range of 6000 SLPM or greater are not equipped with Gas Select™ or COMPOSER™ and are only compatible with hydrogen.

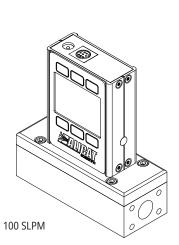
RANGE-SPECIFIC TECHNICAL DATA						
Full scale flow	Pressure drop at full scale flow when venting air to atmosphere ⁵	Default process connection ⁶				
50 SLPM	2.0 PSID	1⁄4" NPT female				
100 SLPM	2.5 PSID	1/4" NPT female				
250 SLPM	2.1 PSID	1/2" NPT female				
500 SLPM	4.0 PSID	¾″ NPT female				
1000 SLPM	6.0 PSID	¾" NPT female				
2000 SLPM	5.0 PSID	¾" NPT female				
3000 SLPM	7.1 PSID	11/4" NPT female				
5000 SLPM	3.4 PSID	1½" NPT female				
10,000 SLPM (H2 only)	3.5 PSID ⁷	1½" NPT female				

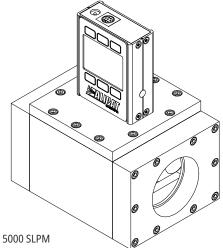
- 5 Lower pressure drops and other valves available, including our WHISPER™ series mass flow meters at alicat.com/mw.
- 6 Consult Alicat for available process connection options, such as: Compression, face seal, push-to-connect, BSPP, SAE, or Swagelok® (including tube, VCO®, and VCR®).
- **7** Pressure drop of 3.5 PSID is at full scale when venting hydrogen to atmosphere.

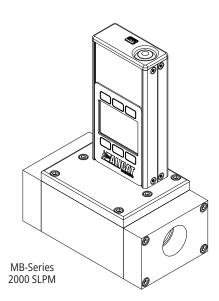
PORTABLE DEVICES (MB-SERIES) ⁸					
Power requirements	5 Vdc, 1 A recommended via an outlet adapter to USB				
Battery life	Monochrome screen: 18 hours, user-configurable, contrast dependent Color TFT screen: 8 hours, user-configurable, contrast dependent				
Electrical connection	Serial over Micro-USB Type B Bluetooth® Low Energy (requires the Alicat Connect app and a compatible Android or iOS mobile device)				
Charging temperature	0 – 45°C				
Dimensions Add 1.646" [41.81 mm] to height, and 0.2 lb [90.72 g] to weight					

8 More information about our MB-Series portable mass flow meters at alicat.com/mb.







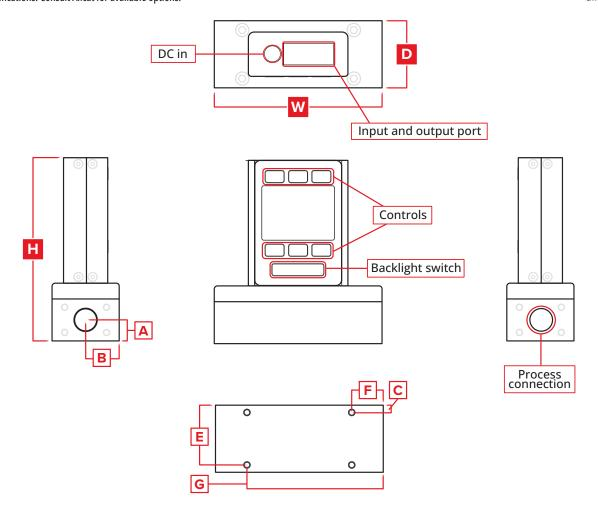


Technical Data for M/MB-Series Mass Flow Meters

50 SLPM full scale through **10,000 SLPM** full scale

Meters for flow rates over 6000 SLPM are compatible with hydrogen only. Standard specifications. Consult Alicat for available options.





DIMENSIONS ⁹							WEIGHT			
Full scale flow	Width	Depth	Height	А	В	С	E	F	G	
FO. 400 CL DM	4.00"	1.60"	4.37"	0.50"	0.80"	0.18"	1.43"	0.75"	3.25"	≈ 2.4 lb
50 – 100 SLPM	101.6 mm	40.6 mm	110.9 mm	12.7 mm	20.3 mm	4.4 mm	36.2 mm	19.1 mm	82.6 mm	≈ 1.1 kg
250 SLPM	4.00"	1.60"	4.97"	0.80"	0.80"	0.18"	1.43"	0.75"	3.25"	≈ 2.4 lb
250 SLPW	101.6 mm	40.6 mm	126.2 mm	20.3 mm	20.3 mm	4.4 mm	36.2 mm	19.1 mm	82.6 mm	≈ 1.1 kg
500 – 1000 SLPM	4.00"	1.60"	4.97"	0.80"	0.80"	0.18"	1.43"	0.75"	3.25"	≈ 3.5 lb
500 - 1000 SLPM	101.6 mm	40.6 mm	126.2 mm	20.3 mm	20.3 mm	4.4 mm	36.2 mm	19.1 mm	82.6 mm	≈ 1.6 kg
2000 SLPM	5.20"	2.90"	5.29"	1.12"	1.45"	0.20"	2.70"	1.35"	3.85"	≈ 4.5 lb
2000 SLPW	132.1 mm	73.7 mm	134.3 mm	28.4 mm	36.8 mm	5.1 mm	68.6 mm	34.3 mm	97.8 mm	≈ 2.0 kg
2000 CLDM	5.20"	2.90"	5.29"	0.96"	1.45"	0.20"	2.70"	1.35"	3.85"	≈ 4.5 lb
3000 SLPM	132.1 mm	73.7 mm	134.3 mm	24.4 mm	36.8 mm	5.1 mm	68.6 mm	34.3 mm	97.8 mm	≈ 2.0 kg
E000 CL DM	5.20"	3.84"	6.27"	1.45"	1.92"	0.30"	3.55"	1.35"	3.85"	≈ 14.0 lb
5000 SLPM	132.1 mm	97.5 mm	159.2 mm	36.8 mm	48.8 mm	7.5 mm	90.0 mm	34.3 mm	97.8 mm	≈ 6.4 kg
10,000 SLPM	5.20"	3.84"	6.27"	1.45"	1.92"	0.30"	3.55"	1.35"	3.85"	≈ 14.0 lb
(H ₂ only)	132.1 mm	97.5 mm	159.2 mm	36.8 mm	48.8 mm	7.5 mm	90.0 mm	34.3 mm	97.8 mm	≈ 6.4 kg

⁹ Portable devices (MB Series) add 1.646" [41.81 mm] to height, and 0.2 lb. [90.72 g] to weight.

3/3